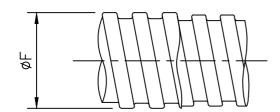
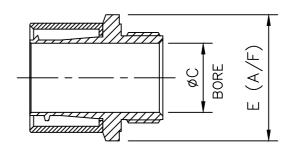
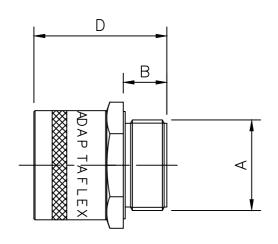
8 9 10
DO NOT SCALE FROM DRAWING - IF IN DOUBT ASK







METRIC THREADS

PART No.	THREAD A	NOMINAL DIMENSIONS (mm)				NOMINAL CONDUIT
		В	С	D	E	øF
S10/M10/A	M10 x1.0	8.0	6.0	23.8	14.0	10.0
S10/M12/A	M12 x1.5	8.0	5.5	23.0	14.0	10.0
S12/M16/A	M16 x1.5	8.0	8.5	23.0	17.0	14.0
S16/M16/A	M16 x1.5	10.0	11.5	25.5	20.0	17.0
S16/M20/A	M20 x1.5	10.0	11.5	25.5	22.0	17.0
S20/M20/A	M20 x1.5	13.0	15.3	29.0	24.0	21.0
S25/M25/A	M25 x1.5	12.0	19.0	36.5	30.0	26.0
S32/M32/A	M32 x1.5	14.0	26.2	39.0	38.0	34.0
S40/M40/A	M40 x1.5	15.0	34.2	43.0	50.0	44.5
S50/M50/A	M50 x1.5	15.0	45.0	45.0	66.5	55.0
S63/M63/A	M63 x1.5	20.0	54.0	57.0	76.5	64.5
S75/M75/A	M75 x1.5	20.0	66.5	60.0	84.0	79.0

ISSUE 2	DWG No.	TITLE			
DATE 20/02/2012	149	S/SS A-TYPE FITTING			
Thomas	- Potte	All Dimensions are in mm unless otherwise stated			



This Drawing is a COPYRIGHT and the property of CABLE MANAGEMENT PRODUCTS LTD (A Thomas & Betts Company). It must not be copied (in whole or part) used for manufacture or otherwise disclosed without prior written consent of the company