ZB5AVG6

blue light block with body/fixing collar integral LED 110...120V

Main	
Commercial Status	Commercialised
Range of product	Harmony XB5
Product or component type	Complete body/light block assembly
Device short name	ZB5
Fixing collar material	Plastic
Sale per indivisible quantity	1
Connections - terminals	Screw clamp terminals: >= 1 x 0.22 mm ² without cable end conforming to EN 60947-1 Screw clamp terminals: <= 2 x 1.5 mm ² with cable end conforming to EN 60947-1
Light source	Protected LED
Bulb base	Integral LED
Light source colour	Blue

Complementary

CAD overall width	30 mm				
CAD overall height	42 mm				
CAD overall depth	32 mm				
Terminals description ISO n°1	(X1-X2)PL				
Product weight	0.022 kg				
Tightening torque	0.81.2 N.m conforming to EN 60947-1				
Shape of screw head	Slotted head compatible with flat Ø 5.5 mm screwdriver Slotted head compatible with flat Ø 4 mm screwdriver Cross head compatible with pozidriv No 1 screwdriver Cross head compatible with Philips no 1 screwdriver				
[Ui] rated insulation voltage	600 V (degree of pollution: 3) conforming to EN 60947-1				
[Uimp] rated impulse withstand voltage	6 kV conforming to EN 60947-1				
Signalling type	Steady				
[Us] rated supply voltage	110120 V AC, 50/60 Hz				
Current consumption	14 mA				
Service life	100000 h at rated voltage and 25 °C				
Surge withstand	1 kV conforming to IEC 61000-4-5				

Environment

Protective treatment	TH				
Ambient air temperature for storage	-4070 °C				
Ambient air temperature for operation	-2570 °C				
Class of protection against electric shock	Class II conforming to IEC 60536				
Standards	CSA C22-2 No 14 EN/IEC 60947-1 EN/IEC 60947-5-1 EN/IEC 60947-5-4 JIS C 4520 UL 508				
Product certifications	BV CSA DNV GL LROS (Lloyds register of shipping) RINA UL listed				

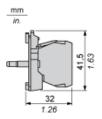
Vibration resistance	5 gn (f = 2500 Hz) conforming to IEC 60068-2-6			
Shock resistance	50 gn for 11 ms half sine wave acceleration conforming to IEC 60068-2-27 30 gn for 18 ms half sine wave acceleration conforming to IEC 60068-2-27			
Resistance to fast transients	2 kV conforming to IEC 61000-4-4			
Resistance to electromagnetic fields	10 V/m conforming to IEC 61000-4-3			
Resistance to electrostatic discharge	8 kV in free air (in insulating parts) conforming to IEC 61000-2-6 6 kV on contact (on metal parts) conforming to IEC 61000-2-6			
Electromagnetic emission	Class B conforming to IEC 55011			
Contractual warranty				
Period	18 months			



Product data sheet Dimensions Drawings

ZB5AVG6

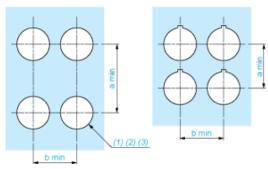
Dimensions



ZB5AVG6

Panel Cut-out for Pushbuttons, Switches and Pilot Lights (Finished Holes, Ready for Installation)

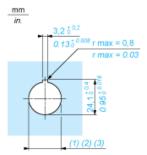
Connection by Screw Clamp Terminals or Plug-in Connectors or on Printed Circuit Board



- Diameter on finished panel or support
- For selector switches and Emergency stop buttons, use of an anti-rotation plate type ZB5AZ902 is recommended. Ø22.5 mm recommended (Ø22.3 $_0$ $^{+0.4}$) / Ø0.89 in. recommended (Ø0.88 in. $_0$ $^{+0.016}$)

Connections	a in mm	a in in.	b in mm	b in in.
By screw clamp terminals or plug-in connector	40	1.57	30	1.18
By Faston connectors	45	1.77	32	1.26
On printed circuit board	30	1.18	30	1.18

Detail of Lug Recess



- (1) Diameter on finished panel or support
- For selector switches and Emergency stop buttons, use of an anti-rotation plate type ZB5AZ902 is recommended.
- Ø22.5 mm recommended (Ø22.3 $_0$ ^{+0.4}) / Ø0.89 in. recommended (Ø0.88 in. $_0$ ^{+0.016})